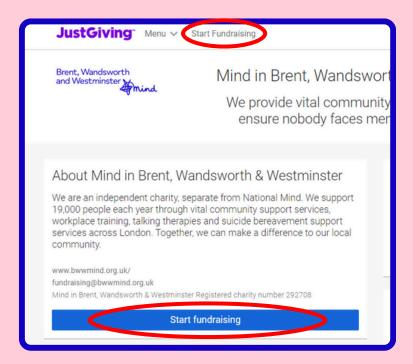
JustGiving Instructions

Brent, Wandsworth and Westminster



Step 1:

<u>Log into your account</u> and click 'Start Fundraising'. If you don't already have an account, it will prompt you to sign up.



Step 2:

Click 'Yes', to the question "Are you raising money for a charity?'





Step 3:

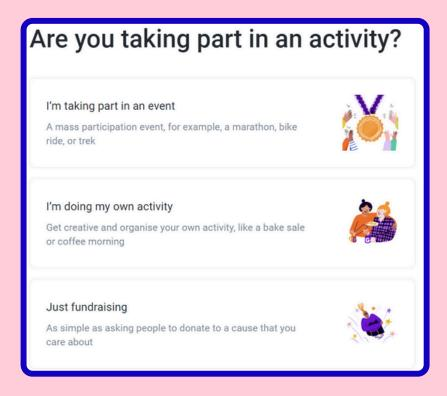
Search for Brent, Wandsworth & Westminster Mind and click select.



Step 4:

Select what type of fundraising you are doing, from joining a mass running event, organising your own activity or just donating to a cause you care about. Once selected, it will ask you for more details about your fundraising and to set a fundraising target.

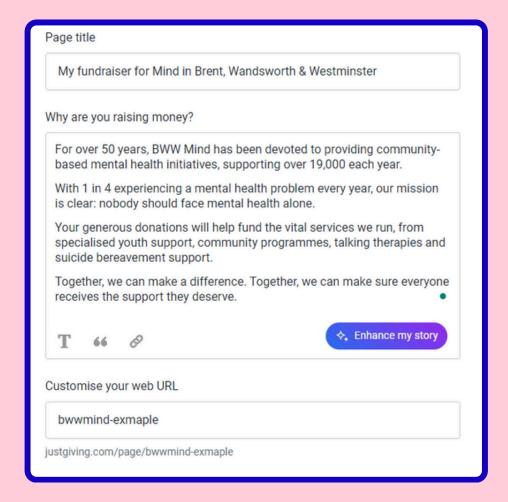
Tell us whether you are running a raffle or selling as your page may not be eligible for Gift Aid. Click <u>this article</u> for more information on Gift Aid.





Step 5:

Personalise your page by sharing why you have chosen to raise money for BWW Mind. Then choose your Fundraising page URL - this is the link you'll be sharing with friends and family when asking them to donate.



Finally click 'Create your page'. Your Fundraising Page is now set up and ready to accept donations!

JustGiving automatically send the donations you raise to Brent, Wandsworth & Westminster Mind every week, so there is nothing else you need to do.



Brent, Wandsworth and Westminster